
ASPIRA - EARLY COLLEGE HS

MY VOICE, MY SCHOOL Parent/Guardian Survey 2019 Report

HOW TO READ THIS REPORT



RESPONSE RATE

My School's Response Rate

- Results not reported for schools with a response rate less than 25%.
- Response rate estimated by dividing the school's April 2019 enrollment by total number of children parents report having at the school.

SCHOOL RECOMMENDATION

How likely are parents to recommend this school, on a scale of 1 to 10?

My School's Average Score

8.9

30%

SCHOOL COMMUNITY

My School's Score 78 STF	RONG
--------------------------	------

How much do you agree with the following statements about your child's $\$ school?



The support staff (custodians, clerks, cafeteria staff, security) seem to care about the students
The school invites me to meetings and special school events
I know what the important issues are in the school

I have opportunities to participate in making

decisions that affect the whole school community

73 22 4 0 0 % 60 36 3 1 0 % 70 28 1 0 0 % 60 36 3 0 1 %

%

78 19 1 1 0

PARENT-TEACHER PARTNERSHIP

My School's Score	99	VERY STRONG

How much do you agree with the following statements about your child's

teacher	?
SCALE:	



I am comfortable sharing my concerns with this teacher(s)

My child will be more successful as an adult because of this teacher(s)

The teacher(s) lets me know what they are working on in class
The teacher(s) contacts me personally to discuss my

child (strengths, weaknesses, etc.)
The teacher(s) provides suggestions for how to support my child in school

School ID - 400013 Network - Charter

MEASURE SCORES

• Scores are calculated by aggregating the response items in that measure, giving more weight to those reponse items that are harder to agree with.

 Because schools are compared to other schools in the district, performance may be labeled "weak" despite having a majority of positive responses to individual items.

SCORE SCALE

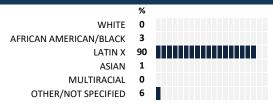
80-100 VERY STRONG 60-79 STRONG

40-59 NEUTRAL

20-39 WEAK
0-19 VERY WEAK

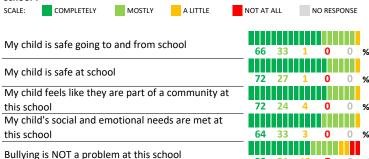
58 21 13 **7**

SURVEYED PARENT RACE



SCHOOL SAFETY

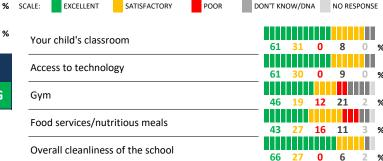
How much do you agree with the following statements about your child's **school**?



QUALITY OF FACILITIES

My School's Score	74	STRONG
-------------------	----	--------

How would you rate the quality of the following facilities at your **school**?



ADDITIONAL ITEMS

How much do you agree with the following statements?

SCALE: COMPLETELY MOSTLY A LITTLE	NOT AT ALL NO RESPONSE
The school's policies and programs reflect the	
diversity of the families in the community	46 51 2 0 2 %
Students and parents are treated fairly regardless	
of social or cultural background	61 36 2 0 2 %
There are many different ways I can be involved	
with the school	51 45 0 5 0 %

